UNICARRIERS. FORKLIFT



Engine Powered Forklifts

LP and Dual Fuel 3,000 - 8,000 lbs. Capacities | Cushion Tire



CF Series Applications

Powered by our EK21 and EK25 engines, the CF truck series sets the standard for performance, using less fuel and delivering more cycles per hour in a variety of demanding applications that include:

Manufacturing
 Warehousing
 Recycling
 Beverage/Bottling
 Trucking







Look for these symbols for features available only on UniCarriers forklifts or that provide a proven performance advantage as compared to competitive trucks.



NEVER QUIT.

It defines our forklifts and the company that builds them.

Over the course of a century, the company known as UniCarriers took shape. As we grew and evolved into a US manufacturer with a global reach in nearly 100 countries worldwide, much has changed, but one thing hasn't: our mission. UniCarriers is committed to providing you with the ultimate in reliability, performance, and value.

And that commitment can be seen in the CF Truck Series. Powered by our legendary EK21 and EK25 industrial engines, our rugged CF forklifts deliver greater torque and horsepower, reduce CO, HC and NOx exhaust emissions, and come standard with some of the most advanced performance, security and operator comfort features available anywhere. Plus, it's all backed by the best standard, limited warranty in the business.



Up Your UpTime

Discover reliability features that cut downtime and keep your business up and running



Comfort Zone

Your drivers and your entire operation will benefit from our comfort & productivity features



Power & Performance

You'll find amazing efficiency, reliability and performance in our EK21 and EK25 engines



Sweet Savings

The CF Series is designed to deliver you a low cost of ownership year after year after year



Play It Safe

Safety is everybody's business, and the CF Series is all business when it comes to safety



First-Class Control

You're in complete control when it comes to managing costs and productivity



Make It Yours

Already well appointed, CF Series can be customized to meet your specific needs



To learn more, and a find a dealer near you, visit LogisnextAmericas.com/UniCarriers



Up Your Up Time

When it comes to keeping your operation up and running, the CF truck series offers you significant advantages, beginning with a reliable cooling design, service reminders and longer maintenance intervals. Throughout the CF truck series you'll find innovative and proven protection and warning systems to help you maximize uptime, while minimizing cost.

Longer Preventative Maintenance Intervals

With the CF truck series, most major service intervals are only required every 800 hours, reducing labor and lowering your operating costs.

The display of the CF series includes standard warnings, like an air cleaner light (if

Trained technicians can **program**service interval alerts for each
unit in operation through the display
panel. Drivers are notified when
scheduled
maintenance is required.



Easy LP Tank Changes

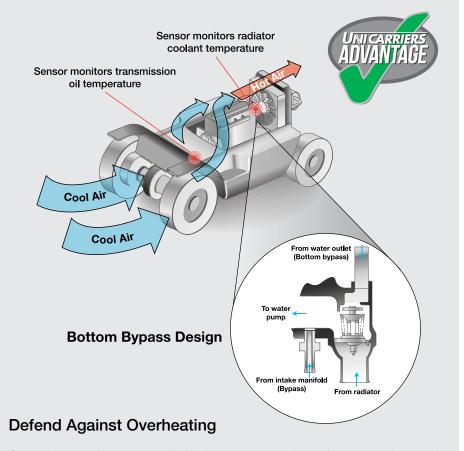
With our simplified LP replacement system, an optional bracket swings out 90°, then pulls down to a manageable height, for faster, easier tank replacement. *Not available on all models.*







Keep your starter and battery healthy with a starter interlock. This optional equipment protects the forklift's starting system by restricting repeated attempts to start the engine when the LP system is out of fuel.



Our reliable cooling system includes an electronic engine protection and warning system that monitors radiator fluid and transmission oil temperatures at all times. This system also contains a field-proven bottom bypass design with thermostat to prevent hot spots and prolong engine life. And its large 10-blade fan and aluminum radiator produce effective cross-flow cooling.


A standard parking brake transmission interlock keeps the forklift in neutral and prevents the operator from driving while the parking brake is engaged to protect the brakes and transmission and reduce premature brake wear.

Inhibit operators from shifting at high speeds with our **SmoothShift** system. This option limits transmission shock and excessive wear— and extends service life too.





Comfort Zone



Excellent Visibility



*Available at no additional cost on model capacities up to 5500 lbs.



Our Seat Supports Your Driver and Your Productivity

The lumbar support and weight adjustments create customized comfort for the operator, while a non-cinching seatbelt allows a wider range of movement. The full suspension design absorbs shocks for a smoother, more comfortable ride — and it's all standard on CF Series forklifts.

Lumbar support adjustment

Weight adjustment

Seat and backrest cushions can be individually replaced for enhanced savings.





Travel Ergonomics

The optional secure assist grip makes it easier to maintain a rear facing position while reversing. A horn button is included.



Convenience at Your Fingertips

Standard automotive-style controls are located on either side of the steering column for accessibility and intuitive operation.



Excellent Fork Tip Visibility

Controls are ergonomically placed across a low profile cowl, making visibility while picking up loads easier for a variety of operator heights.

Add a Spinner Knob for Easier Handling

Operators love this optional feature because it gives them even easier control behind the wheel.





Operator Efficiency Achieved

Choose the optional integral side shifter resulting in fewer moves to store and retrieve loads, while minimizing capacity loss versus hang-on designs.

More Power, More Efficiently

Advanced engine technology makes it possible for our EK21 and EK25 engines to deliver greater torque at lower RPMs. This is achieved due to a combination of factors, including direct ignition coils connected to each cylinder, as well as electronic monitoring and control systems. CF models also include an atmospheric sensor that helps maintain exhaust emission performance.



Paired for Maximum Performance

Built to our specifications, the CF transmission is uniquely designed to optimize the horsepower and torque of our EK21 and EK25 industrial engines. This proven drivetrain delivers


powerful, yet efficient performance.

Sweet Savings

Extra Protection Without Extra Expense



In the event of excessive heat or loss in engine oil pressure, our **Powertrain Protection System** reduces engine RPM for longer engine and drivetrain life. This great feature is standard on models powered by our EK21 and EK25 engines, versus competitive forklifts requiring a costly add-on.



Long Life LEDs

Everything about the CF Series is designed for longer life and greater savings, including the standard LED headlights that deliver greater visibility while being more economical and cost-effective over the life of the machine.

Repositionable Headlights



Play It Safe

As a leader in clean air engines for nearly a decade, our products have benefited from the knowledge gained through our automotive heritage. Our EK21 and EK25 industrial engines incorporate an electronic engine control system, using a closed loop design to produce high combustion efficiency with lower and cleaner emission levels. We've also included several security systems as standard, and more options to meet your particular needs.



Additional Features

Several features are available to tailor your forklift for the application and the work environment, including:

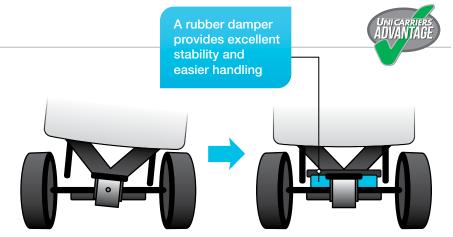
- **Seatbelt Interlocks Option** include a variety of choices for restricting forklift operations if the seatbelt is not latched.
- Fire Extinguisher Option mounted to the overhead guard pillar, for quick and easy access.
- Orange Seatbelt (standard) is highly visible, making seatbelt usage easier to enforce.
- **UL Safety Rating Option** on LP models for hazardous environments.

Operator Presence System



This comprehensive system includes a **seat-actuated power interrupt with mast-lock**, automatically preventing lift and tilt operations if the operator leaves the seat. The **return-to-neutral** feature minimizes forklift movement if the operator leaves the truck while still in gear. Other audible and visual warnings come standard, including **parking brake warning** and **seatbelt alarm**.





Safety Doesn't Have to be Complicated

Unlike the complex systems offered by some competitors, our cushioned stability control is simple, extremely effective and **low maintenance** — excellent lateral stability is achieved by a rubber damper placed between the axle and frame.



First-Class Control

The Ultimate in Control

The interactive meter panel on the CF Series provides operators and technicians with a wealth of information through its LCD warnings and readouts. A visual indicator for its return-to-neutral feature shows the forklift's transmission direction.



Forward Thinking Back-Up Alarm

Our standard back-up alarm provides plenty of notice to pedestrians and other drivers in the area. For applications with varying noise levels, there is an optional self-adjusting alarm that adjusts sound volume based on ambient noise levels.

Our multi-function display provides an at-a-glance view of critical functions:

- Parking brake warning
- Directional indicator
- Fuel & water temperature gauges
- - Programmable service reminder
 - Error codes



Single Handle Control Lever

Our single handle control combines both lift and tilt functions for greater productivity. It's standard equipment on the CF Series - and not available from is used for easier load placement and any other forklift brand. Separate control levers are available at no charge.

Auto-Tilt Leveling System

Press the button on the hydraulic control lever to tilt the forks forward to a horizontal position. This option retrieval operations.



Parking Brake Alarm

As part of the Operator Presence System, a warning buzzer alerts the driver if he leaves the seat without first setting the parking brake.



Make It Yours

Choose from a variety of options to customize your ride. If you don't see what you need, contact your authorized UniCarriers dealer for help.



Debris Resistance Package

Includes a belly screen and slotted wheel well inserts to prevent larger debris from entering the engine compartment and affecting key components. For additional protection, select the Recycler Package.



Blue LED Pedestrian Awareness Light

Reverse driving actuates an optional blue spotlight to illuminate the floor, for advanced visual warning.



Tilt Cylinder Protection

Cylinder boots and covers provide extra protection against contaminants that can cause premature wear on cylinder packing.



Extended Overhead Guard

Extension provides protection to mounted components, including on-board computer and headlight (shown).



Fingertip Controls

Increase operator productivity with ergonomic hydraulic controls. Choose single joystick or multiple lever designs.



Polycarbonate Overhead Guard Cover

Prevents small debris from entering the operator compartment through the overhead guard.



Sideshifting Fork Positioner

Hydraulically positions forks, eliminating the need for manual adjustment by the operator, providing increased productivity.



Rear LED Combination Lights

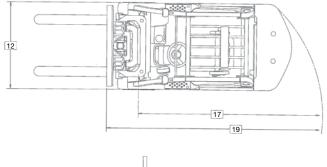
Package includes a reflector, turn signals, brake and back-up lights. Design provides high visibility and vibration resistance for long life and low service costs. Choose vertical or horizontal mounting (shown).

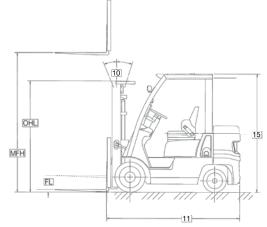


Radiator Screen

Minimizes debris entering radiator, resulting in more efficient engine cooling.

	LP	DUAL FUEL
VEHICLE MANAGEMENT		
Vehicle Control Module (VCM)	•	•
Operator security PIN access	•	•
Interactive LCD meter panel	•	•
Engine coolant temperature gauge	•	•
Oil pressure, transmission fluid and low coolant warning lights	•	•
LPMax low fuel warning	•	•
SmoothShift system	0	0
Starter interlock - low LP	0	0
POWERTRAIN		
Electronic Engine Control System	•	•
Engine/transmission protection and warning system	•	•
Three-way catalytic converter	•	•
Cushioned stability control	•	•
Travel speed control (high/low speed selector)	0	0
Controlled acceleration (power/economy selector)	0	0
Diffusion exhaust muffler	0	0
LP SYSTEM		
Swing-out LP bracket*	•	•
Swing-down LP bracket*	0	0
Fixed LP bracket	0	0
BRAKE		
Parking brake with warning buzzer	•	-
Parking brake transmission interlock	•	•
MAST		
Seat actuated auto-mast lock system	-	-
OptiView® three-stage mast	0	0
High-Visibility Carriage*	•	•
HYDRAULIC SYSTEM		
Single lift/tilt control lever		•
Separate lift & tilt control levers	0	0
Automatic fork leveling*	0	0
OPERATOR CONVENIENCES	0	0
Fingertip Control	0	0
Single Joystick Control	0	0
Full suspension seat with weight & lumbar adjustment		
Overhead guard-mounted LED headlights Rearview mirrors	0	0
Rear LED combination light package (turn, stop,	0	0
back-up) Rear LED drive light	0	0
Secure rear grip with horn button	0	0
PROTECTION/SECURITY Operator Presence System with return-to-neutral		
and auto mast lock	•	•
Seatbelt interlocks	0	0
UL Safety rating*	0	-
Back-up warning alarm	•	•
Self-adjusting back up alarm	0	0
Fire Extinguisher	0	0
Parking Brake w/ Warning Buzzer	0	0
Seat Belt Warning System		•
Orange Seatbelt		•
High Visibility Orange Forks	0	0
Blue LED spotlight - front/ rear	0	0
Foundry / Brick Protection Package	0	0





Specifications

		Model	I		CF3	RON	CF35N		CFS40N		CF40N	
ည္	1	Capacity – at rated load center		kg	3,000	1,350	3,500	1,600	4,000	1,800	4,000	1,800
RIS	2	Capacity – at load center-distance	lb in	mm	24	600	24	600	24	600	24	600
CHARACTERISTICS	3	Power – diesel, gasoline, LP gas, electric			LP - G/LP		LP - G/LP		LP - G/LP		LP - G/LP	
AR/	4	Tire type – cushion or pneumatic				Cushion		Cushion		shion	Cushion	
	5	Wheels (x = driven) – number front / rear			2x / 2		2x / 2		2x / 2		2x / 2	
	7			mm	130	3,300	130	3,300	130	3,300	130	3,300
	8	Lift with standard two-stage mast – free fork height	in in	mm	4	100	4	100	4	100	4.2	105
		Forks – thickness x width x length	in	mm		40x100x1,070	1.5x4x42	40x100x1,070	1.5x4x42	40x100x1,070		40x100x1,070
	9	Fork spacing – out-to-out minimum / maximum	in	mm	7.8 / 32.4	200 / 823	7.8 / 32.4	200 / 823	7.8 / 32.4	200 / 823	7.8 / 36.0	200 / 920
	10	Tilt – forward / backward	deg		5° /		5° / 10°		5° / 10°		5° / 10°	
တ	11	Length to fork face	in mm		81.9 2,080		81.9 2,080		84.4 2,145		89 2,260	
DIMENSIONS	12	Width – with standard tires	in	mm	38.2	970	38.2	970	38.2	970	36.2	920
SNII	13	Height – mast lowered	in	mm	82.9	2,105	82.9	2,105	82.9	2,105	83.1	2,110
JME	14	Height – seat height	in	mm	43.3	1,100	43.3	1,100	43.3	1,100	44.3	1,125
	15	Height – top of overhead guard	in	mm	81.1	2,060	81.1	2,060	81.1	2,060	82.1	2,085
	16	Height – top of overnead guard Height – mast extended	in	mm	179.3	4,555	179.3	4,555	179.3	4,555	179.3	4,555
	17	Minimum outside turning radius	in	mm	68.3	1,735	68.3	1,735	70.9	1,800	76	1,930
	18	Load moment constant	in	mm	15.4	390	15.4	390	15.4	390	16.1	410
	19	Minimum aisle - 90° stack - zero clearance w/out load ¹	in		83.7	2,125	84.9		84.9	2,155	92.1	2,340
			l	mm		,		2,155	1	'		
PERFORMANCE	20	Travel speed loaded / empty	mph	km/h	10.9	17.5	10.9	17.5	10.9	17.5	10.6	17
Ψ¥	21	Lift speed loaded / empty	fpm	mm/s	122/127.9	620/650	122/127.9	620/650	122/127.9	620/650	122/127.9	620/650
POF	22	Lowering speed loaded / empty	fpm 	mm/s	98.4	500	98.4	500	98.4	500	98.4	500
ᇤ	23	Drawbar pull – loaded maximum	lb N		3,417		3,417 1,550		3,417 1,550		3,638 1,650	
	24	Gradeability – maximum (1.2 mph) loaded / empty	%				38 / 18		38 / 16		33 / 21	
동	25	Empty – standard tires	lb	kg	5,980	2,710	6,420	2,910	6,830	3,100	7,130	3,235
WEIGHT	26	Axle load — with load front / rear Axle load — without load front / rear	lb lb	kg	7,720/1,260	3,620/590 995/1,715	8,485/1,435	3,985/675 925/1,985	9,240/1,590	4,350/750	9,730/1,400 2,815/4,315	4,575/660
	27	Tire size – front, standard	in	kg	2,200/3,780		2,045/4,375	1	1,880/4,950	855/2,245		
	28	Tire size – rear	in		18x6x12.13 14x5x10		18x6x12.13 14x5x10		18x6x12.13 14x5x10		21x7x15 16.25x6x11.25	
	29	Wheelbase	in	mm	46.9	1,190	46.9	1,190	46.9	1,190	55.1	1,400
	30	Tread width – front, standard tires	in	mm	32.3	820	32.3	820	32.3	820	35	890
SSIS	31	Tread width – rear, standard tires	in	mm	32.3	820	32.3	820	32.3	820	35	890
CHASSIS	32	Ground clearance – at lowest point of mast	in	mm	3.0	75	3.0	75	3.0	75	3.1	80
	33	Ground clearance – at center of wheelbase	in	mm	4.3	110	4.3	110	4.3	110	4.1	105
	34	Service brakes	type		drum / foot		drum / foot		drum / foot		drum / foot	
	35	Parking brakes	<u> </u>		hand / mechanical		hand / mechanical		hand / mechanical		hand / mechanical	
	36	Engine model	type		EK21		EK21		EK21		EK21	
	- 50	Lingine model	HP	kW	55	41	55	41	55	41	55	41
	37	Continuous output (S.A.E. gross)	at rpr			'00		700		700	2,7	
AN			lb-ft Nm		111.4 151		111.4 151		111.4 151		111.4 151	
RTR	38	Maximum torque (S.A.E. gross)		n	2,000		2,000		2,000		2,000	
POWERTRAIN	39	Cylinder / displacement	cu in L		126 <i>2,065</i>		125 2,065		125 <i>2,065</i>		126 <i>2,065</i>	
PC	40	Transmission type			automatic		automatic		automatic		automatic	
	41	Number of speeds forward / reverse			1/1		1/1		1/1		1/1	
	42	Battery	volts	3	12		12		12		12	
o .		1										
HYD	43	Relief pressure – For attachments at auxiliary valve	psi	bar	1,840	127	1,840	127	1,80	127	1,840	127

	CF50N CF55N CF60N		60N	CFS60N		CFS65N		CF70N		CF80N					
1	5,000	2,250	5,500	2,500	6,000	2,700	6,000	2,700	6,5000	2,900	7,000	3,150	8,000	3,650	
2	24	600	24	600	24	600	24	600	24	600	24	600	24	600	
3	LP - G/LP LP - G/LP		LP - G/LP		LP - G/LP		LP - G/LP		LP		L	Р			
4	Cushion		Cushion		Cushion		Cushion		Cushion		Cushion		Cushion		
5	2x / 2		2x / 2		2x / 2		2x / 2		2x / 2		2x / 2		2x / 2		
7	130	3,300	130	3,300	130	3,300	130	3,300	122	3,100	171	4,350	171	4,350	
8	4.2	105	6.7	175	7.1	180	7.1	180	7.1	180	10.6	269	10.6	269	
9	1.5x4x42	40x100x1,070	1.5x4x42	40x100x1,070	2x5x42	50x125x1,070	2x5x42	50x125x1,070	2x5x42	50x125x1,070	2x5x42	50x125x1,070	2x5x42	50x125x1,070	
9	7.8 / 36.0	200 / 920	7.8 / 40.2	200 / 1,020	9.6 / 40.2	244 / 1,020	9.6 / 40.2	244 / 1,020	9.6 / 40.2	244 / 1,020	11.1 / 38.9	282 / 987	11.1 /38.9	282 / 987	
10	5° /	10°	5° / 10°		5° / 10°		5° / 10°		5° / 10°		5° / 10°		5° / 10°		
11	91.3	2,320	93.9	2,385	95.3	2,420	96.5	2,450	96.3	2,445	98.2	2,495	100	2,540	
12	36.2	920	43.1	1,095	43.1	1,095	43.9	1,115	43.9	1,115	45.9	1,165	45.9	1,165	
13	83.1	2,110	82.7	2,100	82.7	2,100	83.1	2,110	82.7	2,100	83.1	2,110	83.1	2,110	
14	44.3	1,125	44.3	1,125	44.4	1,130	44.4	1,130	44.4	1,130	44.4	1,130	44.4	1,130	
15	82.1	2,085	82.1	2,085	82.1	2,085	82.3	2,090	82.1	2,085	82.3	2,090	82.3	2,090	
16	179.3	4,555	179.3	4,555	179.3	4,555	175	4,445	178.5	4,535	178.7	4,540	178.7	4,540	
17	78.3	1,990	82.1	2,085	82.1	2,085	82.3	2,090	82.1	2,085	82.5	2,095	83.9	2,130	
18	16.1	410	17.3	440	17.1	435	17.7	450	17.9	455	17.9	455	17.9	455	
19	94.4	2,4000	96.8	2,460	98.4	2,500	98.0	2,490	99.2	2,520	100.4	2,550	101.8	2,585	
20	10.6	17	10.6	17	10.6	17	11.5/9.9	18.5/16	10.6	17	11.5 / 11.5	18.5 / 18.5	11.5/ 11.5	18.5 / 18.5	
21	118.1/127.9	600/650	94.5/102.4	480/520	104.3/110.2	530/560	104.3/110.2	530/560	88.6/92.5	450/470	88.6 / 92.5	450 / 470	88.6 / 92.5	450 / 470	
22	98.4	500	98.4	500	98.4	500	98.4	500	82.7/70.9	420/360	83 / 71	420 / 360	83 / 71	420 / 360	
23	3,638	1,650	3,638	1,650	4,189	1,900	3,009	1,365	4,189	1,900	6,228	2,825	6,228	2,825	
24	28 /	1		/ 16	28 /			/ 18		/ 16	38 / 18		34 / 15		
25	7,940	3,600	8,860	4,015	9,350	4,240	9,610	4,360	9,825	4,455	10,460	4,740	11,150	5,055	
26	11,375/1,565	,	12,355/2,005	· '	13,360/1,990		13,715/1,895		14,225/2,100		15,365 / 7,250	,	16,910 / 7,320		
27	2590/5,350 21x7	1,175/2,425	2,705/6,155	1	2,790/6,560		3,450/6,160	1		1,250/3,205			3,150 / 1,425		
28	16.25x6		21x8x15 16.25x6x11.25		21x8x15 16.25x6x11.25		22x8x16 18x6x12.12		21x8x15 16.25x6x11.25		22 x 9 x 16 18 x 6 x 12.12		22 x 9 x 16 18 x 6 x 12.12		
29	55.1	1,400	55.1	1,400	55.1	1,400	59.1	1,500	55.1	1,400	59.1	1,500	59.1	1,500	
30	35.1	890	35.8	910	35.8	910	35.8	910	35.8	910	37	940	37	940	
31	35	890	35	890	35	890	36.6	930	35	890	36	930	36	930	
32	3.1	80	2.8	70	2.8	70	3.1	80	2.8	70	3.1	80	3.1	80	
33	4.1	105	3.5	90	3.5	90	3.7	95	3.5	90	5.7	145	5.7	145	
34		/ foot		/ foot	drum		drum / foot		drum / foot		drum / foot		drum / foot		
35	hand / mechanical			echanical	hand / mechanical		hand / mechanical		hand / mechanical		hand / mechanical		hand / mechanical		
36	EK21			(21	EK		EK25		EK25		EK25		EK25		
	55	41	55	41	62.9	46.9	62.9	46.9	62.9	46.9	62.9	46.9	62.9	46.9	
37	2,7			700	2,7			700		700		700		700	
00	111.4 <i>151</i>		111.4			138.7 188		138.7 188		138.7 188		138.7 188		138.7 188	
38	2,000		2,000		1,600		1,600		1,600		1,600		1,600		
39			2,065	151.8 <i>2,488</i>		151.8 <i>2,488</i>		151.8 <i>2,488</i>		151.8 <i>2,488</i>		151.8 <i>2,488</i>			
40	automatic		automatic automatic		automatic		automatic		automatic		automatic		automatic		
41			1/1 1/1		1/1		1/1		1/1		2/1		2/1		
42	12		12		12		12		12		12		12		
43	1 940	197	1 040	107	1.040	197	10.40	107	1 940	107	2 625	101	2 625	101	
43	1,840	127	1,840	127	1,840	127	18,40	127	1,840	127	2,625	181	2,625	181	

Reliability.

It's the defining trait of our company and our forklifts.



UniCarriers' roots extend back over 100 years, and over that time, strong, reliable performance has always been the hallmark of our organization, our people and our equipment.

Today, our unrivaled reliability continues to provide UniCarriers' customers with a competitive edge. And together, we move the merchandise that moves world commerce with greater efficiency, economy and reliability.





We Never Quit.



SB-CF30-CF80 06-2024 Printed in U.S.A.

© 2024 Mitsubishi Logisnext Americas Inc. UniCarriers· is a registered trademark of Mitsubishi Logisnext Co., Itd. Mitsubishi Logisnext Americas, Inc. reserves the right to make product changes relating to colors, equipment, specifications or available options without notice. For more information, contact your UniCarriers Forklift representative.







